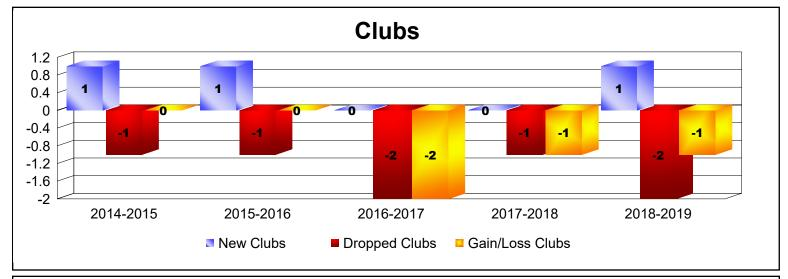
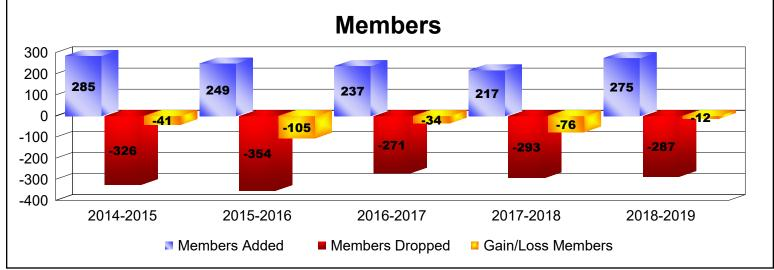
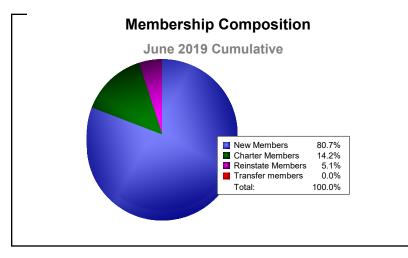
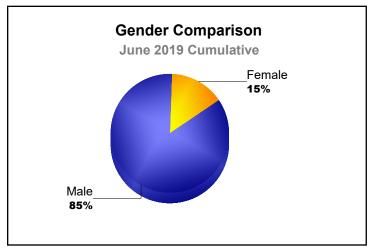
District 355 B2 As of June 2019 Cumulative

Year	New Clubs	Dropped Clubs	Gain/ Loss Clubs	New Members	Charter Members	Reinstate Members	Transfer Members	Total Member Added	Total Members Dropped	Gain/ Loss Members
2014-2015	1	-1	0	241	34	9	1	285	-326	-41
2015-2016	1	-1	0	215	22	12	0	249	-354	-105
2016-2017	0	-2	-2	221	6	10	0	237	-271	-34
2017-2018	0	-1	-1	184	0	33	0	217	-293	-76
2018-2019	1	-2	-1	222	39	14	0	275	-287	-12
Average	1	-1	-1	217	20	16	0	253	-306	-54









MBR0065 Page 1 of 1 10/23/2019 1:29:21PM